F A M I L Y F U N H A L L O W E E N M O V I E B I N G O ! PRINT OUT THE 8 CARDS ON CARDSTOCK AND FILL IN WHILE WATCHING A MOVIE! YOU GET TO DECIDE HOW THE WINNER



Halloween Movie Bingo:

Supplies Needed:

- Your familiy's favorite Halloween movie or a new movie your family hasn't seen.
- 9 Bingo Cards printed on cardstock laminate so you can play for many years to come.
- Candy peices like candy corn and M&Ms.


Directions:


Print out the boards on card stock. There are 3 for small children and 6 for older children and adults. Decide in advance how the winner will be determined. (The person with the most squares filled in, all 4 corners, all of the Bs and Os.) You may want young children to have a separate winner. Begin watching the movie. Determine if you want to decide the winner/winners after the movie. Have a spooktacular time!



F A M I L Y F U N H A L L O W E E N M O V I E B I PRINT OUT THE 8 CARDS ON CARDSTOCK AND FILL IN WHILE WATCHING A MOVIE! YOU GET

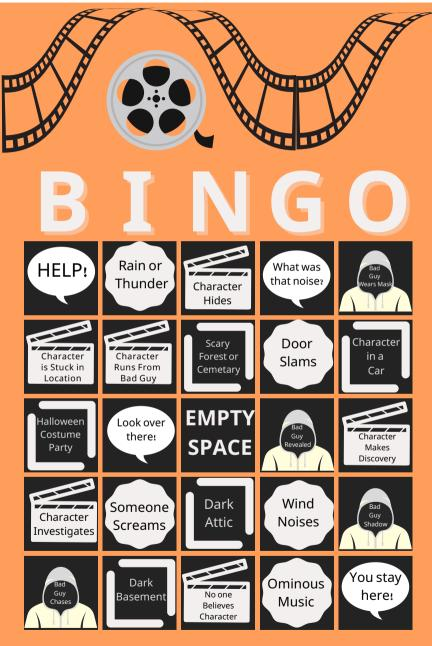
NGOL TO DECIDE HOW THE WINNER IS CHOSEN.

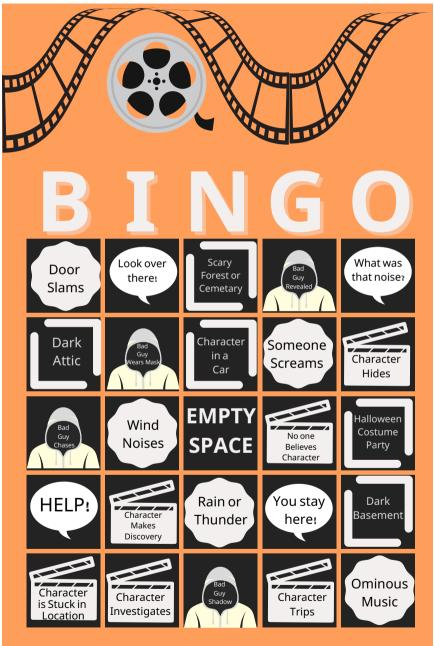




F A E Y F U N Ε В Ν Μ Ο

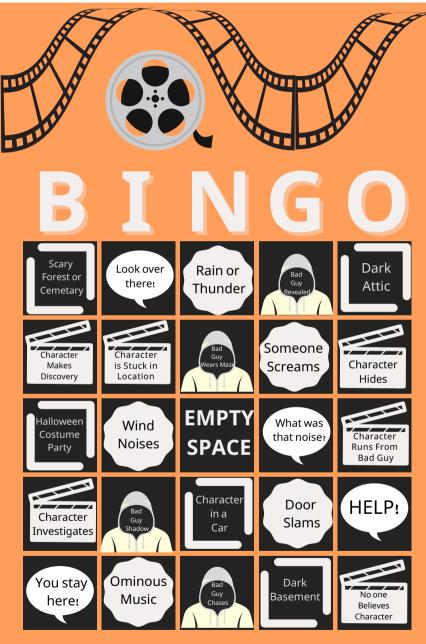
HALLOWEEN ON CARDSTOCK AND FILL IN WHILE G Ο VIE! YOU PRINT OUT THE 9 CARDS GET DECIDE HOW THE WINNER IS CHOSEN. WATCHING TO A MO

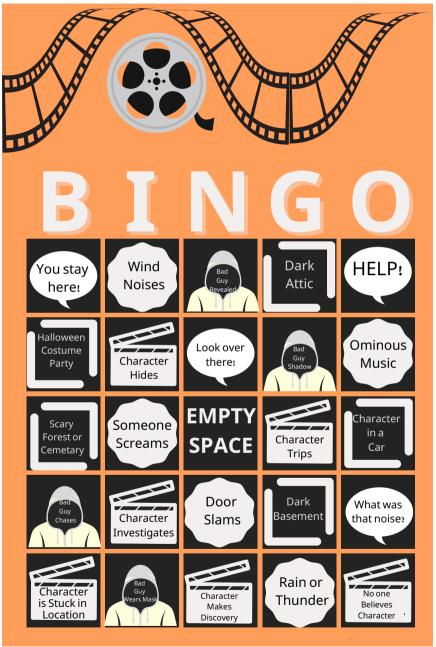




F A E Y F U N Ε В

HALLOWEEN MO ON CARDSTOCK AND FILL IN WHILE WATCHING Ν G Ο PRINT OUT THE 8 CARDS VIE! YOU GET DECIDE HOW THE WINNER IS CHOSEN. TO A MO





F A E Y F U Ν Ε В Ν

HALLOWEEN MO ON CARDSTOCK AND FILL IN WHILE WATCHING G Ο PRINT OUT THE 8 CARDS VIE! YOU GET DECIDE HOW THE WINNER IS CHOSEN. TO A MO

